

# WELCOME FROM THE HEADTEACHER

We take great pleasure in welcoming you and your child to Bridge Learning Campus (BLC). We are very proud of our school community, the ethos of which supports all pupils to grow in confidence, to aim high and to achieve their full potential, both academically and personally. We know that with your support this will be a very successful year for your child.

We believe that confidence is the key to future success. This is why everything we do at BLC is designed to help our pupils to become confident individuals who always represent our values. Our curriculum supports this ambition and, with the high expectations we have of our pupils (and of ourselves too), I am very excited at the prospect of what your child will experience and achieve as part of our community.

Our school website <u>www.bridgelearningcampus.org.uk</u> has all of the most up to date information. This handbook is designed to give you some of the essential information you need as well as some more detail about how we will help your child to learn, grow and flourish with us.

We look forward to meeting you and working in partnership with you during your child's learning journey at Bridge Learning Campus.

Please do not hesitate to contact the school with any questions.



MR R MAULE
Headteacher



## WELCOME TO RECEPTION

We are looking forward to welcoming you and your child into our Red Class and Blue Class this year.

## HOW WILL WE BE LEARNING?

In Reception, which is part of the Early Years Foundation Stage, we do most of our learning through play and exploration. Curriculum with Unity Schools Partnership (CUSP). We are using the CUSP – Curriculum for Early Years. The CUSP Early Years Foundation Curriculum offers a clear,



GEOGRAPHERS | SCIENTISTS | MUSICIANS | AUTHORS | PHILOSOPHERS | MATHEMATICIANS | ARTISTS | ENGINEERS | HISTORIANS

carefully sequenced plan through play.
Story time and guided activities designed to build children's knowledge, vocabulary and early learning skills ready for Key Stage 1 (KS1).

We also have more formal teaching sessions, where your child will take part in class work on the carpet, or in a group session with their teacher and their teaching assistant. We collect observations on your child's learning through play. This helps to inform what opportunities for learning your child will need next, and supplies all staff with important information about how they are currently learning.

## WHAT STAGE WILL YOUR CHILD BE WORKING AT BY THE END OF THE YEAR?

At Bridge Learning Campus we treat every child as an individual and as such they have their own learning journey throughout their school lives. However, by the end of Reception we aim for most of our learners to have met the Early Learning Goals, in line with the new EYFS Framework. The Early Learning Goals (ELG) are a set of statements that your child is assessed with which cover all aspects of their learning.

~\_~\_~\_

At the beginning of each academic year, we dedicate time to get to know your child and their learning journey so far.

This is really important so that staff can plan for your child's progress and their needs, including children who have a SEND diagnosis. As the year begins, most children will be working below the ELG expectations although some may already be working at it. The learning in the classroom can then be planned to suit the range of learners. During the end of year assessment, your child will be assessed as either "expected" or "emerging" in relation to the FLG.

## **HOME VISITS**

Another way we get to know your child before they even start at school is by making home visits at the start of September. This is a good opportunity for you to share information about your child that you think will help us to settle and engage them at school.

### **INDUCTION**

In the first week of the academic year, our Reception teachers will visit you and your child at home to meet your child and to start building the important relationships between home and school.

Following the teacher home visits, your child will be invited into school for a phased start in September. This allows Early Year Foundation Stage (EYFS) staff to get to know your children, their likes and the way they learn best. Details of the induction will be shared with you before the end of the Summer term.







## END OF RECEPTION LEARNING EXPECTATIONS:

## LISTENING, ATTENTION AND UNDERSTANDING

- When being read to listen and respond to what they hear with relevant questions, comments and actions.
- Make comments about what they have heard and ask questions.
- Hold a conversation when engaged in back-and-forth exchanges with others.

## **SPEAKING**

- Participate in small group, class and one-to-one discussions, offering their own ideas.
- Offer explanations for why things might happen.
- Express their ideas and feelings about their experiences using full sentences.

## **COMPREHENSION**

- Demonstrate understanding of what has been read to them by retelling stories.
- Predict key events in stories.
- Use and understand key vocabulary during discussions about stories and during role-play.

## **WORD READING**

- Say a sound for each letter in the alphabet and at least 10 digraphs, for example, ch, ng, nk.
- Read words consistent with their phonic knowledge (the sounds they have learnt) by blending the sounds, for example c-a-t 'cat'.
- Read aloud simple sentences and books that are consistent with their phonic knowledge.

## **WRITING**

- Write recognisable letters, most of which are correctly formed.
- Spell words by identifying sounds in them and representing the sounds with a letter or letters.
- Write simple phrases and sentences that can be read by others.

## NUMBER AND NUMERICAL PATTERNS

- Have a deep understanding of number to 10.
- Subitise (recognise quantities without counting) up to 5.
- Automatically recall number bonds up to 5 and some number bonds to 10, including double facts.





- eg, 0 + 5 = 5, 1 + 4 = 5, 2 + 3 = 5, 3 + 2 = 5, 4 + 1 = 5, 5 + 0 = 5.
- Verbally count beyond 20 and recognise the counting pattern.
- Compare quantities up to 10 in different contexts, recognising when one quantity is greater than, less than or the same as the other quantity.
- Explore and represent patterns within numbers up to 10, including evens and odds, double facts and how quantities can be distributed equally.





## **GOOD BOOKS TO BE READING AT HOME:**

Reading range of books at home will support your child.











## HOW CAN YOU HELP YOUR CHILD MAKE PROGRESS DURING THEIR RECEPTION YEAR?

# EVERYDAY TIPS FOR HELPING YOUR CHILD LEARN AT HOME:

## **ORACY (SPEAKING & LISTENING)**

- Encourage your child to talk at home about things they like and the things around them.
- Encourage them to be an active listener and take turns when talking.
- Use a variety of interesting words when talking with them and encourage them to use them too
- If they make mistakes with words, correct them and give other examples.
- Sing and read out loud.

## **READING**

- Read to your child for at least 5 minutes every night.
- Hear your child read for at least 5
  minutes every night- this will start with
  them talking about pictures in books
  and their reading skills will develop
  as the year goes on.
- Use BUG CLUB, which is our online reading e-books, (you will receive details of how to login in September).

### **MATHS**

- Encourage your children to count the things they see and recognise numbers in the environment.
- Talk about shapes and colours that you see.

#### WRITING

To improve small hand skills get them using their hands to build up the dexterity and strength:

- · Colouring.
- Play with play dough.
- Use scissors to cut.
- Play with beads.
- Make models from Duplo and other construction materials.





## **EVERYDAY INFORMATION:**

## **UNIFORM:**

- Tailored black trousers (not tight at the ankle, not skinny, denim or leggings style), knee length.
- Black skirt or knee length black tailored shorts.
- Plain white (or green) polo shirt with BLC logo on the chest.
- Green sweater with BLC logo.
- Grey or black pinafore dress.
- Green gingham dresses (summer term only).
- White, grey, black or green socks/ tights.
- Black polishable shoes only (no trainers or visible logo).
- In Nursery & reception only green jogging bottoms.
- Book Bag.

At Bridge Learning Campus we offer a small number of pre-loved second hand items of uniform for families that may need this support. If you would like to discuss this further please contact your child's Teacher or one of our pastoral staff.

## PE KIT:

- Essentials T-shirt (White/Navy).
- Essentials Shorts (Navy)- navy shorts from other suppliers are available and accepted as PE Kit.
- Essentials Tracksuit top (Navy).
- Essentials tracksuit Bottoms (Navy)
   We recommend them to be worn over their shorts so they can be taken off if they get too warm when participating.
- Knee high sports socks (Navy).
- Sports trainers (any colour).
- Hair tie- all students with hair length which covers the eyes or the shoulders must tie their hair up for health and safety.

## **PROVISIONS:**

### **WE WILL PROVIDE:**

 Fruit for snack time and a carton or glass of milk.

### YOU SHOULD PROVIDE:

- Water as a drink.
- A book bag brought to and from school everyday.
- Velcro shoes.



## DROPPING OFF AND PICKING UP YOUR CHILD

You must drop off your child at 8.30am and pick your child up at 3:10pm from their classroom door.

Breakfast Club provision is available and extra information can be provided by the school office.

Appointments – We ask that you try, as much as possible, to book any dentist or doctors appointment after the school day.

Alternative adults picking up – If a different adult is picking your child up please inform the class teacher in the morning or phone the school.

## **ABSENCE**

We expect good regular attendance. But if your child is unwell, staying at home is best. Illnesses can spread very quickly in school! Please contact the office everyday that your child is absent, giving the reason your child is away. If your child has severe diarrhoea and sickness please do not bring them to school for at least 48 hours, after which time they should no longer be contagious. If your child has been sick or had diarrhoea only once then a period of 24h hours before returning should be followed.

## LATE ARRIVALS

If you arrive late (after 8.35am) please come directly to the main office to sign in the late book.

## BEHAVIOUR IN SCHOOL

Bridge Learning Campus is a unique allthrough school where children of all ages have the right to learn, all teachers the right to teach, and everyone in school the right to feel safe. We therefore have a collective and individual responsibility to respect others, ourselves, and the environment.

Our fundamental principle is an unconditional positive regard for others. This, combined with rights, responsibilities and routines will produce good behaviour where everyone is able to work effectively and happily. We are an inclusive school and this policy strives to ensure inclusion is at the heart of everything we do.

In order to maintain good order and appropriate behaviour, we recognize the importance of rewards and sanctions. Students' positive behaviour and participation needs to be acknowledged and rewarded; poor behaviour – especially that which interferes with others' learning or that which endangers others – will be discussed between home and school and a way forward found.

In the Reception classrooms, good behaviour for learning is modelled by staff and encouraged with positive praise. There is a behaviour chart to represent this visually, with each child's name on. Every learner starts the day with a green card in their named space. If they need to reflect, the green card is replaced with a red, and when they show positive behaviour, they can move to gold and are celebrated.

## **OUR VALUES**







**BUILD** 

**RESPECT** 

**INSPIRE** 







DARE

**GRAFT** 

**EMPOWER** 

Our school family is a community that educates and empowers. Building confidence from the first steps to the next steps.





## **BRIDGE VALUES**

Everything we do in EYFS is interwoven with our whole-school Bridge Values, **Build**, **Respect**, **Inspire**, **Dare**, **Graft**, **Empower**.

Our vision for Reception puils is to **build** effective communicators, **respectful** friends, **inspired** independent learners, and **daring** explorers, who **graft** to refine their skills, and are **empowered** to develop their own curiosity and interests in play.

Our Reception team create a warm, engaging and stimulating setting where there is time for each child to form strong attachments, guided by adult modelling and encouragement. The learning environment is carefully planned to reflect children's needs and to stretch them further in their learning. Through all we do we celebrate engaged and enthusiastic pupils who are ready for the challenges of Year 1.



## **LUNCHES**

All children in Reception are entitled to a free school lunch. They can choose from a school packed lunch or a hot dinner. You can choose to send them in with a packed lunch from home. Please inform the school of any allergies your child might have.





## **HEALTH AND SAFETY**

Please make sure we have up to date medical and contact detail information on file.

### **JEWELLERY**

Stud earrings only should be worn, as anything else can catch easily and be dangerous. All other jewellery is best left at home as we can't be responsible for anything that is mislaid.

#### **SHOES**

Sensible shoes are required for Reception (this includes closed heeled sandals in

the summer). We do not allow flip-flops or open heeled sandals which can cause children to trip over.

### **SUN CREAM IN SUNNY WEATHER**

Please apply sun cream before children come to school. They may bring in sun cream but will have to apply it themselves; staff cannot help apply sun cream.

We also strongly recommend children bring in sun hats when the weather is hot.

No personal toys allowed in school - we thank you for your support.







### **ARBOR**

We use Arbor as our school MIS & communication system. We ask parents to sign up to the Arbor Parent Portal where you can view e-mails, SMS and In-App messages and be kept up to date about your child's life at school.

The Parent Portal works on Google
Chrome (computer or laptop) and you
can download the Arbor App from
the App Store or Google Play Store on
your phone (Android 5.0; iOS 10.0 and
upwards). Wait for your welcome email
from us telling you Arbor is ready - you
won't be able to log in before. For help
with logging in please contact the school
office, www.arbor-education.com

#### **CLASS DOJO**

Throughout the Primary school we use an online platform called 'Class Dojo.' This platform allows us to share videos, provide

information and message families, and allows families to message teachers back. It is a very effective way to create a virtual, learning community.

Throughout Reception you will be able to see aspects of your child's learning and ideas on how you can support your child at home.

Class Dojo is a secure platform, needing a password to access the content available. Each parent and child will have their own personal computer-generated password, which they will need to use to access the community.

You will either be able to access the site via the website <a href="www.classdojo.com">www.classdojo.com</a> or you can download the app which is available for Apple and Android devices.

You will receive a separate letter to sign up for this.





## TIMINGS OF THE SCHOOL DAY

### **START:**

- Nursery to Year 6 8:30 am
- Year 7 to Year 11 8:35 am

### **END:**

- Nursery 3:00 pm
- Reception to Year 11 3:10 pm

# **TERM DATES 2025–2026**

#### **TERM 1:**

Monday 1st September to Friday 24th October 2025

#### **TERM 2:**

Monday 3rd November to Friday 19th December 2025

### **TERM 3:**

Monday 5th January to Friday 13th February 2026

### **TERM 4:**

Monday 23rd February to Thursday 2nd April 2026

#### **TERM 5:**

Monday 20th April to Friday 22nd May 2026

#### **TERM 6:**

Monday 1st June to Tuesday 21st July 2026

## **INSET DAYS**

- Monday 1st September and Tuesday 2nd September 2025
- Monday 3rd November 2025
- Monday 23rd February 2026
- Friday 26th June 2026
- Monday 20th and Tuesday 21st July 2026





## **CONTACT INFORMATION**

### **ADDRESS:**

Bridge Learning Campus, William Jessop Way, Hartcliffe, Bristol, BS13 ORL

### **MAIN TELEPHONE CONTACTS:**

Primary 0117 9030356 Secondary 0117 3534472

### **GENERAL EMAIL:**

enquiries@blc.school

## **CONTACTS:**

Attendance Team attendance@blc.school

## **Special Educational Needs Team**

SEN@blc.school

Wellbeing concerns wellbeing@blc.school

Admissions join@blc.school

### **SOCIAL MEDIA:**

Twitter (X)

@Bristol BLC

Instagram

@bridgelearningcampus

Facebook

**Bridge Learning Campus** 



